

## THE DRUG DEVELOPMENT ACCELERATOR

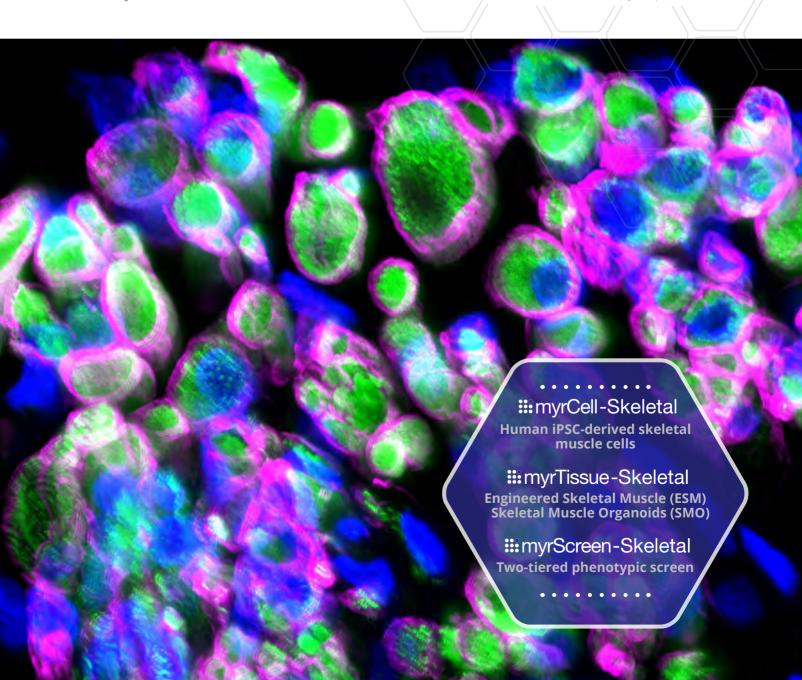
Skeletal muscle product portfolio:

**:::**myrCell-Skeletal

**:::**myrTissue-Skeletal

**:::** myrScreen-Skeletal


Sarcomeric Actinin / Dystrophin / Nuclei



## PRODUCT INFORMATIO

## **:::**myrCell-Skeletal

Human iPSC-derived skeletal muscle cells from:



- Healthy subjects
- Patients with myopathies
- CRISPR-engineered iPSC-lines
- Isogenic iPSC-lines as controls

Cryopreserved myrCells available for shipping to customer

\*\*\* myrTissue-Skeletal Human iPSC-derived skeletal muscle from myr-Cells to simulate skeletal muscle function from:


- Healthy subjects
- Diseased subjects

Living, frozen or formaldehyde-fixed myrTissue available for shipping to customer



::: myrScreen-Skeletal

Two-tiered phenotypic screening:



- > Video-optic myrlmager screen in 48-well myrPlate format
- Individual biophysical analyses of myrTissue



Testing of acute and chronic drug effects Screens designed according to customer requirements

**KEY BENEFITS AT A GLANCE** 

- Human-centric drug development
- Disease models (myopathies) and controls
- Cell & tissue models on demand or custom engineered
- Deep phenotyping of organotypic properties
- Support by myrTeam with unsurpassed expertise

**REFERENCES** 

Shahriyari et al. 2022 J Cachexia Sarcopenia Muscle, Shahriyari et al. 2023 STAR Protoc, WO2017/207431, WO2021/074126

Commercial use - including applications in research&development, disease modeling, and screening - may require license agreements with myriamed and other third parties. myriamed products are not intended for in vivo use. myriamed products are not for resale or distribution to third parties without myriamed's consent.